

Features

elock-600A (ABS Bracket) series EM Lock is the improved version of existing 600 lbs EM Lock. The newly designed ABS Brackets (with Re-inforced ABS plastic material) given an impressive outlook that makes it different from it class. The stylish ABS Bracket at both edges completely seal the machining edge of Aluminum housing gives a perfect outline of EM Lock. elock-600A Series electromagnetic locks offer cost effective solution with easy installation & suitable for variety of application . It has no moving parts thus keeping maintenance to a minimum. All types of brackets are available to ease installation for both in-swing & out-swing doors.

Specification

- 600lbs holding force
- Dual voltage 12 & 24Vdc
- Current drawn 500mA / 250mA
- MOV surge protection
- Fail-Safe type
- Unmonitored Model (elock-600A)
 & Monitored Model (elock-600AL)
- Push-off button on armature for instant release
- Dimension : -

Magnet: 250(L) X 41(W) X 26(D) mm

Armature Plate: 170(L) X 38(W) X 11(D) mm

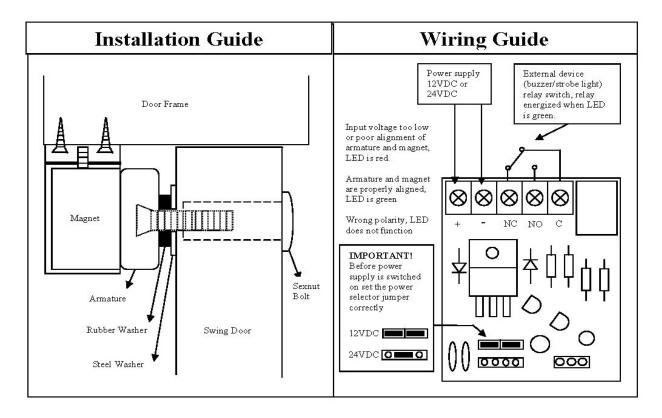


Kyodensha Technologies (M) Sdn Bhd (2057536-M)
Information Communication Technologies (M) Sdn Bhd (640944-K-M)
Digit Innovation Technologies (M) Sdn Bhd (646972-U)

FAX +603 8944 1715 WEB www.elock2u.com EMAIL sales@elock2u.com

TEL

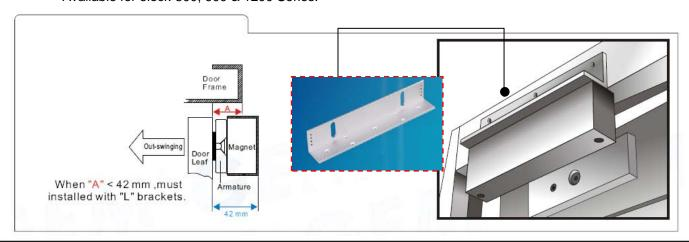
User Guide



Optional Brackets

EL-BKL (L Bracket)

- Adjustable "L" bracket for outward door when the header is narrow.
- Available for elock-300, 600 & 1200 Series.





Kyodensha Technologies (M) Sdn Bhd (2057536-M) Information Communication Technologies (M) Sdn Bhd (640944-K-M) Digit Innovation Technologies (M) Sdn Bhd (646972-U)

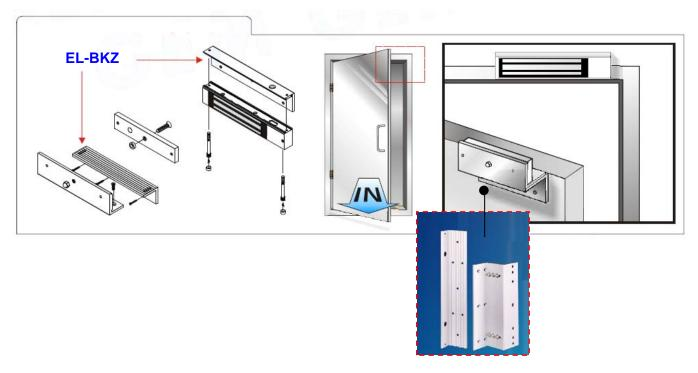
No, 7 Jalan TPP 1/15, Taman Industri Puchong Batu 12, Jalan Puchong, 47100 Puchong Selangor, Malaysia +603 8061 4589 +603 8061 3201 +603 8944 1715

FAX +603 8944 1715 WEB www.elock2u.com EMAIL sales@elock2u.com

TEL

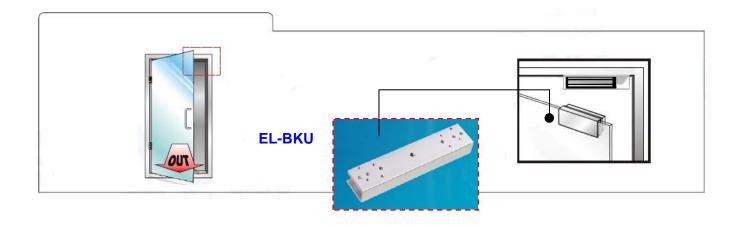
EL-BKZ (ZL Bracket)

- Adjustable "ZL" bracket for inward door application.
- Available for elock-300, 600 & 1200 Series application.



EL-BKU (U Bracket)

- Specially designed for glass door solution.
- Available for elock-300 & 600 Series.





Kyodensha Technologies (M) Sdn Bhd (2057536-M) Information Communication Technologies (M) Sdn Bhd (640944-K-M) Digit Innovation Technologies (M) Sdn Bhd (646972-U)

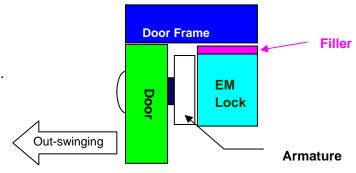
No, 7 Jalan TPP 1/15, Taman Industri Puchong Batu 12, Jalan Puchong, 47100 Puchong Selangor, Malaysia TEL +603 8061 4589 +603 8061 3201 FAX +603 8944 1715

WEB www.elock2u.com EMAIL sales@elock2u.com

Mounting Diagram

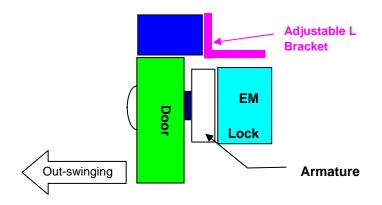
Standard Mounting:

- With Filler Plate attached on top of EM Lock.



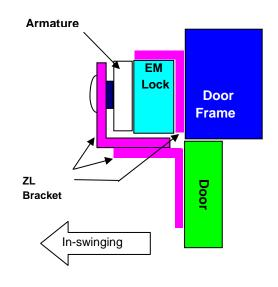
L Bracket Mounting:

- Mounting with "Adjustable L Bracket" when Door frame is narrow.
- Mounting Procedure : Remove the original "Filler Plate" attached to EM Lock, replaced with " Adjustable L
 Bracket " set.



ZL Bracket mounting:

- Mounting with " ZL Bracket " for In-swing door application.
- Mounting Procedure :Remove the original "Filler Plate" attached
 to EM Lock, replaced with " Adjustable ZL
 Bracket " set.





Kyodensha Technologies (M) Sdn Bhd (2057536-M) Information Communication Technologies (M) Sdn Bhd (640944-K-M) Digit Innovation Technologies (M) Sdn Bhd (646972-U)

FAX +603 8944 1715 WEB www.elock2u.com EMAIL sales@elock2u.com