


#### **Door Status Sensor**



#### Wire Terminals

White	COM	
Brown	NO	
Yellow	NC	

#### **Features**

**elock-1200LDX2 Series** electromagnetic locks offer cost effective solution with easy installation & suitable for variety of application. It has no moving parts thus keeping maintenance to a minimum.

# **Specification**

- 2X1200lbs holding force ( Double Magnets )
- Specially designed for double leaf doors
- Dual voltage 12 & 24 Vdc
- Current drawn 2 X (500mA / 250mA)
- MOV surge protection
- Fail-Safe type
- Door Status Sensor indicates the doors in an open or close status
- Door status output: SPDT rated: 0.2A/12VDC
- Monitored version, Built-in Bond sensor indicate the locked & unlocked status with visible LED indicator
- Push-off button on armature for instant release
- Dimension : -

Magnet: 265x2(L) X 66(W) X 40(D) mm

Armature Plate: 200(L) X 60(W) X 17(D) mm

#### Door status Signal

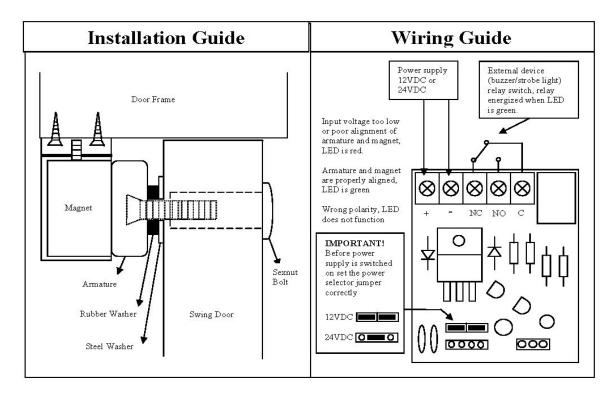
Terminals	Door Closed	Door Opened
White - Brown	Open	Close
White - Yellow	Close	Open



Kyodensha Technologies (M) Sdn Bhd (2057536-M) Information Communication Technologies (M) Sdn Bhd (640944-K-M) Digit Innovation Technologies (M) Sdn Bhd (646972-U)

TEL

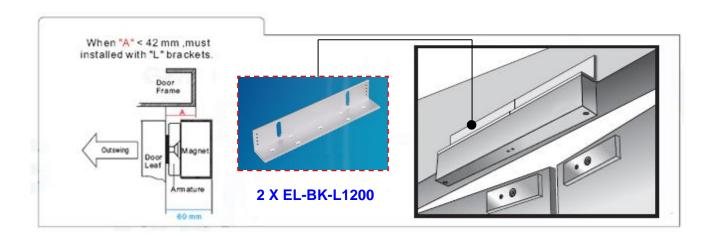
## **User Guide**



# **Optional Brackets**

## EL-BKL ( L Bracket )

Adjustable "L" bracket for outward door when the header is narrow.





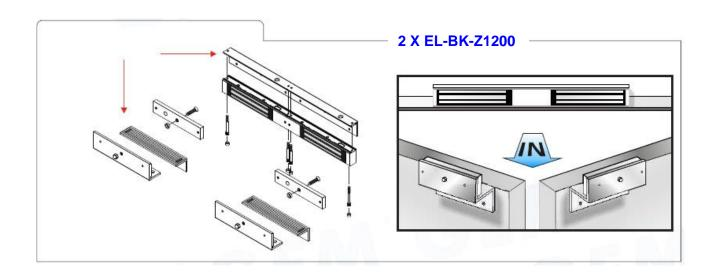
Kyodensha Technologies (M) Sdn Bhd (2057536-M) Information Communication Technologies (M) Sdn Bhd (640944-K-M) Digit Innovation Technologies (M) Sdn Bhd (646972-U)

FAX +603 8944 1715 WEB www.elock2u.com EMAIL sales@elock2u.com

TEL

## EL-BKZ (ZL Bracket)

Adjustable "ZL" bracket for inward door application.





Kyodensha Technologies (M) Sdn Bhd (2057536-M) Information Communication Technologies (M) Sdn Bhd (640944-K-M) Digit Innovation Technologies (M) Sdn Bhd (646972-U)

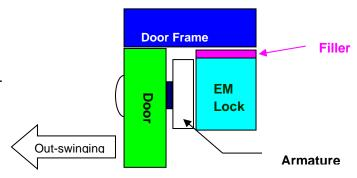
FAX +603 8944 1715 WEB www.elock2u.com EMAIL sales@elock2u.com

TEL

# **Mounting Diagram**

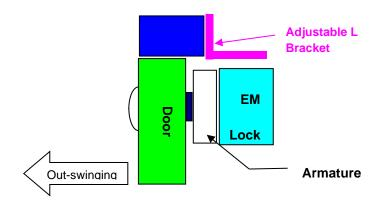
## **Standard Mounting:**

- With Filler Plate attached on top of EM Lock.



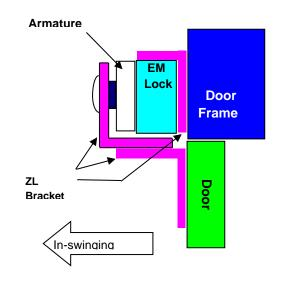
### L Bracket Mounting:

- Mounting with "Adjustable L Bracket" when Door frame is narrow.
- Mounting Procedure : Remove the original "Filler Plate" attached to EM Lock, replaced with " Adjustable L Bracket " set.



#### ZL Bracket mounting:

- Mounting with " ZL Bracket " for In-swing door application.
- Mounting Procedure :Remove the original "Filler Plate" attached
  to EM Lock, replaced with " Adjustable ZL
  Bracket " set.



TEL

FAX

**WEB** 

**EMAIL** 



Kyodensha Technologies (M) Sdn Bhd (2057536-M) Information Communication Technologies (M) Sdn Bhd (640944-K-M) Digit Innovation Technologies (M) Sdn Bhd (646972-U)

sales@elock2u.com